8

On-Line TOC Process Analyser for Return Condensate, Steam **Condensate and Boiler Feed Water**

Guidelines for boiler water quality are getting more stringent. Especially when the boiler pressure is high the Total Organic Carbon concentration limit is very low e.g. 0.1 to 0.5 ppm (milligram carbon/ litre). By use of an on-line TOC analyser the quality and the organic content of the boiler feed water and the return condensate can be monitored. Obviously these TOC analysers should be reliable, easy to validate and of outstanding guality. Also the correct design, construction and implementation of the total TOC analyser installation is of great importance. It includes the sample take-off point, a fast sample loop and a sample conditioning system. Furthermore, the TOC analyser should have capabilities to be calibrated and validated. The new QuickTOCcondensate of LAR Process Analysers AG has the unique patented easy to use QuickCalibration and validation feature. Furthermore this analyser is fast and capable of sequentially analysing multiple streams and/or manually taken grab samples.

Over the years ODS has learned valuing the specific quality characteristics of the QuickTOCcondensate analyser. It is unique in its kind and we gladly use it into these projects.

Author/Contact Details: **Piet Broertjes Specialist Environmental Projects ODS Sampling and Analytical Systems** Keurmeesterstraat, Ridderkerk, the Netherlands



Small impurities in boiler feed can lead to big consequences.

A relative small industrial boiler installation or co-generator produces about 100 tons per hour of High Pressure Steam which is used to drive powerful turbines and gas motors to generate electricity. The boiler systems efficiency is improved by using some of the medium pressure steam to preheat the boiler feed water. Because the medium and low pressure steam still contains more than enough heat and energy it is very profitable to sell and export it to nearby industries, such as refineries and chemical plants. This steam flows through many heat exchangers where all kind of fluids like oils and chemicals are heated-up. While the temperature and the pressure drops it ends up as condensate. As the costs of the production and preparation of make-up v and boiler feed water entail a great deal of expenses, it is very lucrative to reuse the condensate and feed it via an industrial high pressure feed pump back into the boiler. Secondly the residual heat of return condensate makes it extra attractive to reuse it. Corrosion in condensate systems needs to be avoided. Iron and copper corrosion products can deposit on boiler heat surfaces. which reduces the heat transfer and could cause even tube failure. If carbon dioxide dissolves in the boiler water, it will form carbonic acid. Hot water with dissolved carbonic acid causes the corrosion rate to increase. Therefore, the boiler is protected by use of chemical treatment, e.g. oxygen scavengers, neutralizing amines, filming amines, polymers, lime and/or phosphate. As more condensate is returned, less make-up water and costly treatment chemicals are needed.

But there is a reverse to every medal. Heat exchangers can start to corrode with the risk that they can start to leak. The consequence is that chemical products leak into the return condensate and finally will enter into the buffer tank and even the boiler system. Obviously, this effects the correct and long term operation of the boiler system. Especially, high pressure boilers are sensitive for impurities, because they are the cause of pit corrosion, scaling, loss of efficiency etc. In a worst case scenario the boiler unexpectedly shuts down and most processes within the plant(s) also have to be shut down. It involves the loss of large sums of money. Small impurities can lead to big consequences. By use of a TOC analyser the condensate return and boiler feed water can be monitored and potential leaks can be detected in an early stage. This can prevent a lot of trouble and save lot of money.

Experiences with the thermal 1200°C oxidation TOC-technique



Tel: +31(0)651526752 Web: www.ods-analytical-systems.com

> LAR Process Analysers AGSNeukoellnische Allee 134 12057 Berlin Germany Tel: 0049 30 278958-59 Email: sales@lar.com

Inspection of a TOC-analyser in ATEX zone if

AET April / May 2015 www.envirotech-online.com

ODS Sampling & Analytical Systems has built many TOC installations to monitor the purity of make-up water, boiler feed water, return condensate and steam condensate. During the years all kinds of TOC analyser makes, types, and measuring principles have been used and tested. For the last 5 years ODS uses the QuickTOC analyser based on the loop-series, manufactured by LAR Process Analysers AG, Berlin, Germany. This TOC analyser is very suitable for the condensate application. It uses an ingenious multi-loop injection system. Firstly, the sample is sucked into a loop. Obviously, its volume is defined and constant. Then the sample in the loop is injected into a ceramic reactor tube that is maintained at a temperature of 1200 °C. No catalyst is used. For sure, all traces of organic carbons in the sample are rapidly and completely oxidised to carbon dioxide (CO_2) . A constant carrier gas flows through the reactor. It flows, together with the CO₂-gas, to a Non Dispersive Infrared (NDIR) CO₂-detecor. The measured CO₂-peak area is linearly proportional with the TOC-content in the sample. In case of a very low TOC-range the loop is quickly injected multiple times (multiple loop injections). The batch sample injection principle has the advantage that it automatically compensates for any drift, e.g. detector aging, temperature drift, base line drift, etc. Its reproducibility is outstanding. In principle recalibration is not needed. The performance of the on-line QuickTOC condensate analyser has proofed to be outstanding.

Time is money

What actions need to be taken, when the TOC analyser alarms? Obviously, somewhere in these production plants a heat exchanger starts leaking and product contaminates the return condensate. The first priority is to prevent that this contaminated return condensate flows into the buffer tank and the boiler. The return condensate flow is high (e.g. 100 tons per hour). Therefore, it is of vital importance that the TOC analyser system responds very rapidly! It is a matter of minutes or even seconds. Immediately, after the TOC analyser alarms, the plant operation will activate a process drain valve and now all contaminated return condensate is spilled and flushed to drain.

The boiler will continue to operate by using pure water out of the buffer tank. Also extra make-up water is supplied to the installation. But the clock is ticking. As fast as possible the problem should be fixed. The plant operators can do the following:

• Search in the process, which of the production plant has a leaking heat exchanger. Ideally, the TOC analyser is equipped with a stream selector that sequentially switches the independent sample streams to the analyser inlet. Such a multi-stream TOC analyser can run automatically or via remote control. One-by-one they switch-on the separate return condensate return stream. Then finally, when they know which production plant has a problem they can start to look to which specific heat exchanger is leaking. The speed of the TOC analyser installation is of great importance.

- Then they collect grab samples that are manually taken down stream of the heat exchangers. These grab samples can be analysed then one-by-one. Depending on the speed of the analyser, this procedure can take several hours. The on-line TOC analyser should have a separate input to analyse these grab samples.

- Furthermore, the plant operation will demand the immediate evaluation of the TOC analyser. Generally that is performed by using a standard solution with a known TOC concentration, e.g. 0.5 ppm (500 ppb). But it can be very problematic to prepare such a standard. These standards are very unstable and the TOC concentration degreases, even when they are stored in a fridge. The preparation of such a low range wet standard. even under laboratory conditions, can take several hours.

Conventional TOC analysers and there typical analytical problems

Conventional TOC oxidation techniques suffer from physical phenomena such as adsorption, memory and carry over. These phenomena are causing the analyser to respond slow and measure incorrectly and inaccurate:

Adsorption

Traces of organic carbons, especially the sticky types and long chain molecules, easily absorb to all wetted surfaces. This adsorption effect tremendously slows down the TOC measurement.

• Memory:

After monitoring a sky high TOC-peak, e.g. a heat exchanger breakthrough, it can take more than one hour for the measured TOC-value to come down to the correct value. This phenomena is called memory effect.

• Carry over:

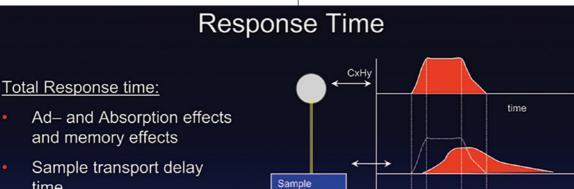
Hard to oxidise components tend to lead to hysteresis effects. When the TOC concentration changes stepwise, the high TOCvalues are measured too low and low TOC-values are measured too high. This effect is called carry over. Obviously, it leads to incorrect TOC measurements. This especially is a big concern when the TOC analyser is used to monitor multiple sample streams or a series of grab samples.

The features of the new QuickTOCcondensate

LAR's R&D-team has designed, tested and patented a brand new analyser, the QuickTOC condensate. Field experiences, as well as the feedback and comments of end users, were inventoried and used for the development of this unique low range TOC analyser. Its design is bright and clever and well thought out. Some of its unique features are:

- It is rapid and fast. The sample comes in contact with only inert materials like glass and Teflon. Prior to injection all wetted parts are conditioned by rapidly flushing them with the fresh sample. Absorption, memory and carry over effects are eliminated due to the use of the 1200 °C. thermal oxidation technique. Within minutes traces of impurities in the sample will be oxidised. This technique is very suitable for the fast multiple analyses of condensate return streams.

• It is equipped with a grab sample input. Temporarily the analyser can be switched over to a single stream measurement mode and then grab samples can be analysed one-by-one. Meanwhile, the TOC-signal to the DCS is frozen and a pause contact indicates that the analyser is in the off-line mode.



Water / Wastewater



Certified Validation Gas



QuickTOCcondensate with inject loop and inlet for wet standards or grab sample

• It offers the patented QuickCalibration feature. This is really what makes the QuickTOC condensate analyser super attractive. Anyone at any moment can easily and rapidly evaluate the TOC analyser. No wet standard is needed. It is performed by use of a certified gas mixture, e.g. carbon dioxide/nitrogen or methane/nitrogen. The injection loop is flushed and filled with this certified calibration gas. Then the loop content is injected into the reactor. The TOC analyser responds with a well known, repeatable reference measurement. By use of the multiple loop injection technique several reference points will be measured. The gas validation routine can be triggered by use of a push button or via remote control. Via the routine a series of up to 10 results are measured. Then it calculates the mean concentration and the deviation

• It also has an input for a wet standard. This feature is offered for those, who periodically want to evaluate or calibrate the TOC analyser by use of a wet standard.

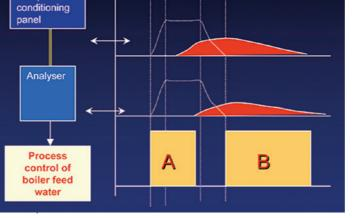
These features match exactly with the needs for the condensate

Analyser cycle time

time

 A) \$ - Contaminated water enters the boiler / corrosion etc.

B) \$ - Loss of steam & condensate water being drained



Response Time and loss of Money

application as described before.

The design of the complete analyser system

ODS Sampling & Analytical systems has delivered and installed over 25 return condensate and boiler feed water TOC systems, mainly in the Benelux. We are skilled in the engineering of a custom made design of the compete TOC analyser system. It is of vital importance to install the sample probe at the correct location and use the correct size and type of sample lines. The velocity of the sample in the sample line should be at least 1 m/s. The contact time and wetted surface is minimized

www.envirotech-online.com AET April / May 2015

Water / Wastewater



Analyser shelter with 3 heat exchangers

eliminating adsorption and memory effects - built-up by particles and spongy residues. The sample conditioning system should be capable of reducing the sample pressure and temperature and, if needed, take out particles. Normally, the TOC analyser is installed in an analyser walk-in shelter, if needed, equipped with HVAC. If it is placed in an hazardous area, the analyser system is supplied in Explosion Proof housings and cabinets.

First weight the considerations, then take the risk

There is a famous statement, "Many know what it costs, only a few know what it is worth". Recently, we have seen a case, where the brand new installed TOC analyser system proved a pay back time of less than 1 month. The analyser system was in operation for just a few weeks, when a heat exchanger was damaged caused by fluid hammer. The measured concentration was rapidly exceeding the analyser measuring range of 50 ppm. It went sky high. The pure water process piping was completely polluted by the product. Thanks to the QuickTOC condensate the plant operator could switch a drain valve and no other installation parts were polluted. Cleaning and flushing of it took a month. It was a stressful situation so personnel forgot to switch of the TOC analyser and it measured a concentration of about 4000 ppm for over 3 days. Then finally demin water was connected to the TOC analyser's sample inlet. Within 10 minutes the analyser was measuring normal low ppm levels. This shows the lack of any memory effects. Over the years ODS has learned valuing the specific quality characteristics of the QuickTOC condensate analyser. It is unique in its kind and we gladly use it into these projects.



About The Author

Piet Broertjes (1951); Environmental project engineer at ODS Sampling & Analytical Systems, Barendrecht, The Netherlands; "Over 25 years of experience in designing and implementing on-line TOC analyser systems to monitor return condensate and boiler feed water".

Read, Print, Share or Comment on this Article at: Envirotech-Online.com/Articles





Durable and inexpensive, **Solinst** (Canada) Model 102 Coaxial Cable Water Level Indicators are designed to accurately measure water levels in narrow applications. They use a choice of two small diameter probe designs; the ¼" diameter stainless steel probe comes with 12 weights for flexibility down well. The cable has accurate laser markings every millimeter or each 1/100 ft., in lengths up to 300 m (1000 ft.).

email: 34234pr@reply-direct.com



New COD-Online-Analyser in the Forefront in Terms of Maintenance



GIMAT (Germany), a manufacturer of a wide range of measuring instruments for continuous water and waste water monitoring, recently presented the new "COD-LAB". This online analyser is the completely revised version of successful analysers for the online determination of the chemical oxygen demand (COD).

The COD-LAB adds hydrogen peroxide (H2O2) to the water sample. The reagent H2O2 forms highly reactive radicals in the UV-reactor which enable rapid oxidation of the sample. The reagent is added in excess and 'unused' radicals react to oxygen. The new COD-LAB series of analysers measure the dissolved oxygen (DO) with a luminescence oxygen probe. During analysis the reagent pump is regulated towards a set DO value. The COD-LAB then determines the COD content in the sample according to the reagent pump speed.


With a sufficient calibration interval of one year the DO probe takes long-term stability to extremes, reducing operating costs tremendously. Low consumption of reagent and ease of maintenance are equally impressive. Thanks to a required maintenance time of typically less than half an hour per month, GIMAT's COD-LAB analyser is top in terms of maintenance.

For More Info, email: 34267pr@reply-direct.com

Low Cost Multiparameter Water Monitoring

Water quality monitoring doesn't have to be a costly exercise if you're using the AP-700 or AP-800 Aquaprobe packages from Aquaread (UK). These cost effective packages contain everything you need to begin monitoring your water.

Included in a package is the multiparameter Aquaprobe with 3m cable with metal connector, one of our GPS Aquameters, some Rapidcal calibration solution, a spare DO membrane cap, some pH storage solution and DO filling solution, a set of batteries for the meter and a screwdriver to install them, a USB cable and the AquaLink PC application. This full set is housed within one of our hard cases with foam cutouts for all items included.



10

Parameters:

AP-700: pH/ORP, Conductivity, Dissolved Oxygen, Temperature

AP-800: pH/ORP, Conductivity, Dissolved Oxygen, Temperature, Turbidity. Both Aquaprobes also calculate Salinity, TDS, Resistivity and SSG

Capture all the major water quality parameters and know exactly where the data was recorded thanks to the fully integrated GPS in the Aquameter, perfect for portable surface water monitoring.



www.aquaread.com info@aquaread.com +44 (0) 1843 600 030



Both probes feature a newly designed, long life, replaceable galvanic dissolved oxygen sensor combined with our robust, field-proven 4 ring conductivity sensor. The AP-800 Aquaprobe features our latest turbidity sensor, utilising tough sapphire lenses for the highest quality optical response.

The Aquaprobes are made from marine grade, hard-anodized aluminium for deployment in both fresh and marine environments. The dense cable included in the package is strengthened with a Kevlar core for increased tensile strength and connects to our GPS Aquameter with a rugged metal connector.

The GPS meter is designed to be easy to use, quickly capturing data with one key press. The integrated GPS feature allows each data set to have its location logged, making it the ideal package for any surface or ground water application.

For More Info, email: 33490pr@reply-direct.com

AET April / May 2015 www.envirotech-online.com